OVERVIEW

The WSX Family of wall switch occupancy sensors provides simple and cost effective solutions for commercial and residential lighting control applications. All WSX Family sensors have a stylish low profile appearance, soft-click buttons, and provide small motion detection up to 20 ft (6.10 m), making them perfect for private offices, private rest rooms, closets, copy rooms, or any other small enclosed space. Additionally, all WSX Family sensors have a patent-pending wiring method that enables them to function either with or without a neutral connection. WSX units come pre-configured for wiring without a neutral, however if connection to neutral is required by code, contractors can convert the unit in seconds.

With optional flash programming via the Sensor Switch VLP mobile device application, users can easily change time delay, on mode and photocontrol settings.

FEATURES

- Programmable with Sensor Switch VLP app or traditional push button, refer to ordering information for availability
- Compatible w/LEDs, electronic & magnetic ballasts, CFLs, & incandescents
- 100% passive detection, no potential for interference with other building systems
- Small motion detection to 20 ft
- Push-button programmable without removing cover plate adjustable time delays & operating modes
- Dual technology (PDT) utilizes PIR/Microphonics™ detection (patented)
- Self-grounding mounting strap
- Device accomodates powering over ground or neutral connection (patent pending)
- Ultra low current leakage (<0.5 mA) when connected via ground
- Fully meets NEC 2017 Section 404.2C neutral requirements no current leakage to ground when connected to neutral
- Line power and load wires are interchangeable impossible to wire backwards (patented)
- Integrated Photocell (disabled by default) prevents light from turning on if sufficient daylight is present – not available in Nightlight versions
- Vandal resistant lens

Warranty

Five-year limited warranty. This is the only warranty provided and no other statements in this specification sheet create any warranty of any kind. All other express and implied warranties are disclaimed. Complete warranty terms located at:

www.acuitybrands.com/CustomerResources/Terms_and_conditions.aspx

Note: Actual performance may differ as a result of end-user environment and application. Specifications subject to change without notice.

SecurityControls.

Sensor Switch

WSX Family



WSX PDT 2P

Dual Relay

WSX WSX PDT Single Relay

WSX NL WSX PDT NL Night Light



ORDERING INFORMATION

WSX SINGLE RELAY Example: WSX PDI									le: WSX PDT V		
Series		Operating Mode ¹		Voltage		Visible Light Programming⁵		Color ⁴		Temp / Humidity	
WSX WSX PDT	Passive infrared (PIR) Dual Technology (PIR/Microphonics™)	[blank] SA VA NL ²	Auto-on (default) or vacancy Vacancy (default) or auto-on Vacancy only Nightlight	[blank] 347 ³	120-277 VAC 347VAC	[blank] VLP	None Visible Light Programming	WH IV GY AL BK RD	White Ivory Gray Almond Black Red	[blank] LT	Standard Low Temp/ High Humidi

WSX DUAL RELAY Example: WSX 2P NL WH							
Series	Operating Mode ¹	Voltage	Color ⁴	Temp / Humidity			
WSX 2P Passive infrared (PIR) WSX PDT 2P Dual Technology (PIR/Microphonics™)	[blank] Pole 1 auto-on Pole 2 vacancy 2SA Both poles vacancy (default) 2VA Both poles vacancy (only) NL ² Nightlight	[blank] 120-277 VAC 347 ³ 347VAC	WH White AL Lt. Almond IV Ivory BK Black GY Gray RD Red	[blank] Standard LT Low Temp/ High Humidity			

Notes:

1. Operating Modes reprogrammable via push-button except for VA version

2. Default set to Manual On, not available with VLP

3. Wall plates included in white or ivory only for 347 VAC units

4. Matching wall plate provided for 120/277 VAC units

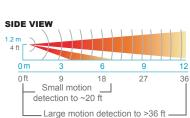
5. Available only on WSX PDT Series.

SPECIFICATIONS

Size:	2.74"H x 1.68"W x 1.63"D (not including ground strap)
Weight:	5 oz
Mounting:	Single gang switch box
Mounting Height:	30-48 in
Maximum Load/Pole:	(Relay) 800W @ 120VAC, 1200W @ 277VAC, 1500W @ 347VAC
Minimum Load:	None
Motor Load:	1/4 HP
Frequency:	50/60 Hz (timers are 1.2x for 50Hz)
Temperature Rating:	0°C-60°C

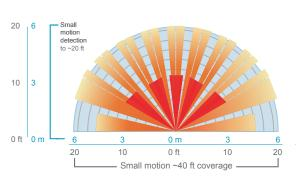
COVERAGE PATTERNS

- Small motion (e.g., hand movements) detection up to 20 ft (6.10 m), \sim 625 ft²
- Large motion (e.g., walking) detection greater than 36 ft (10.97 m), ~2025 ft²
- Wall-to-Wall coverage
- Passive Dual Technology (Microphonics) provides overlapping detection of human activity over the complete PIR coverage area. Advanced filtering is utilized to prevent non-occupant noises from keeping the lights on.
- Tested to NEMA WD 7-2011



N

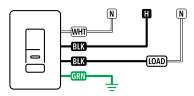
A



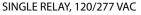
TOP VIEW

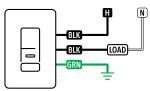
CONVERTIBLE NEUTRAL

SINGLE RELAY, 120/277 VAC



GROUND ONLY



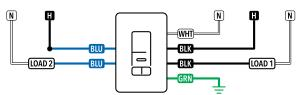


DUAL RELAY, 120/277 VAC

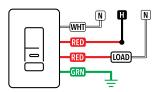
N

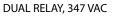
Ħ

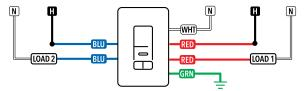
DUAL RELAY, 120/277 VAC

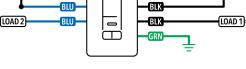


SINGLE RELAY, 347 VAC

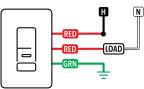




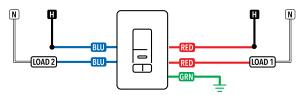




SINGLE RELAY, 347 VAC



DUAL RELAY, 347 VAC



Notes:

- Unit will draw power from either line connection.
- When switching 277 VAC or 347 VAC on both relays, the line inputs must be of the same phase.
- For dual relay, both relays must be fed from the same circuit.

WSX Family (IS-WSX-003)